
AL AHLI GULF FUND

FACT SHEET - APRIL 2021



Fund Objective

To achieve long-term capital appreciation through investing in the shares of companies listed across all GCC exchanges by realizing outstanding investment returns with an acceptable level of investment risk.

الصندوق الأهلي الخليجي Al Abli Gulf Fund

Executive Summary

Fund type:	Open-ended
Subscription /Redemption:	Monthly
Launch date:	August 2003
Management fees:	1.25%
Incentive fees:	10% over 10% Hurdle
Manager:	Ahli Capital Investment Co.
Custodian:	Kuwait Clearing Co.
Minimum Subscription:	1,000 Units
Next dealing date:	31 st MAY 2021
Last dealing price:	KD 1.0634913 / Unit

Current Performance Summary

NAV	APR'21	YTD'21
KD 1.06	+3.80%	13.77%

Monthly Performance

Jan'21	Feb'21	Mar'21	Apr'21	May'21	Jun'21
+0.74%	+2.17%	+6.50%	+3.80%		
1 1/04	. 104	6 /04	0.424	N. 104	D /24
Jul'21	Aug'21	Sep 21	Oct 21	Nov'21	Dec 21

Historical Performance

2004	2005	2006	2007	2008	2009	2010
+31.60%	+53.10%	-21.00%	+28.80%	-28.80%	+10.80%	+11.51%
2011	2012	2013	2014	2015	2016	2017
-10.44%	+4.19%	+23.89%	+7.32%	-6.00%	-0.33%	-1.10%
2018	2019	2020		Since In	ception	
+13.62%	+14.38%	-4.41%	145.88%			

Returns inclusive of dividends / Bonus distributed

Profits Distributed

2004	20	05	2006	2007	2009	2010
Cash	Cash	Bonus	Cash	Cash	Cash	Cash
KD 0.180	KD 0.222	22.30%	KD 0.050	KD 0.130	KD 0.060	KD 0.070
2012	2013	2014	2018	2019	Since In	ception
Cash	Cash	Cash	Cash	Bonus	Cash	Bonus

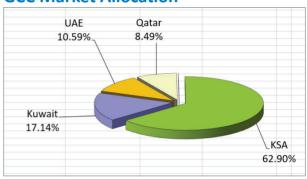
AHLI CAPITAL INVESTMENT CO. K.S.C.C. PO Box 1387, Safat 13014, Kuwait E: acic_info@abkuwait.com

F: +965 2246 6187

Performance Chart



GCC Market Allocation



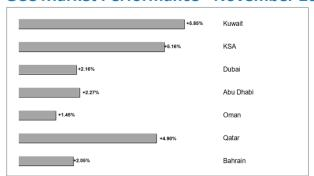
Country Manager

Kuwait	Ahli Capital Investment Co.		
KSA	Sico		
UAE	Sico		
Oman	Sico		
Qatar	Sico		
Bahrain	Sico		

Top 3 Positions / Market

Kuwait	KSA	UAE
KFH	Al Rajhi Bank	NBAD
NBK	Saudi National Bank	Emirates Telecom
Zain	Saudi Basic Industries	Emirates NBD
Oman	Qatar	Bahrain
-	Industries of Qatar	-
-	QLM life and medical	-
	QNB	

GCC Market Performance - November 20





AL AHLI GULF FUND FACT SHEET

APRIL 2021



Fund Review:

The GCC indices ended April 2021 with a positive performance. Kuwait's Index recorded the best with a gain of (5.85%). Oman's market was the weakest with a gain of (1.45%).

Al Ahli Gulf Fund recorded a gain of +3.80% MTD. The S&P GCC Composite Price Index as of the NAV date was 4.45% MTD and 16.88% YTD. Al Ahli Gulf Fund gain since inception stood at 145.88%. The NAV of the fund was KD 1.0634913 on 29th April 2021.

Market Review:

According to the General Authority of Statistics (GASTAT), Saudi Arabia's annual consumer price inflation rose to 4.9% YoY in March 2021. The increase in inflation was mainly attributed to a 10.5% increase in prices of transportation, followed by a 10.2% rise in prices of food and beverages. Saudi Arabia's non-oil exports fell 10.8% YoY to SAR 204.4bn in 2020, as per the latest data released by GASTAT. Saudi Arabia's consumer spending increased to SAR260.8bn (up 2.08% YoY) during the first guarter of 2021. The Kingdom's non-oil exports fell 10.8% YoY to SAR204.4bn in 2020 from SAR229.2bn. According to the Federal Competitiveness and Statistics Authority, UAE's consumer price index fell 2.0% YoY in February 2021, after declining 1.9% YoY in January 2021. As per the Central Bank, the United Arab Emirates' economy contracted 6.1% in 2020 as the coronavirus outbreak hit several key sectors. Qatar's foreign merchandise trade balance was in surplus by QAR13.2bn during March 2021 as total exports amounted to QAR22.1bn (an increase of 38.2% YoY) and total imports amounted to QAR8.9bn (an increase of 6.7% YoY). According to the Information & eGovernment Authority, Bahrain's inflation rate fell 2.0% YoY in March 2021, after declining 3.0% YoY in February 2021. Prices in the recreation and culture sector decreased the most at 7.6% YoY. According to the National Centre for Statistics and Information (NCSI), Oman's inflation rate fell 0.4% YoY in March 2021, following a 1.4% decline in February.

Disclaimer:

This document is prepared for general circulation and is circulated for general information only. This document is not an invitation to subscribe to units of any investment fund or program therein. Past performance is not a guide to future returns. All the information contained in this document is believed to be reliable but may be inaccurate or incomplete. A full explanation of the characteristics of the investment is given in the prospectus. Any opinions stated are honestly held but are not guaranteed. The forecasts and material contained herein are for illustrative purposes only and are not to be relied upon as advice or interpreted as a recommendation. This document is meant for financial promotion and does not provide you with all the facts you need to make an informed decision about investing and hence is not intended to constitute investment advice. The information provided should not be considered as a recommendation or solicitation to purchase, sell or hold these securities. It should also not be assumed that any investment in these securities was or will be, profitable. The use of any information set out in this document is entirely at the recipient's own risk. Prospective investors are advised to seek independent professional advice to understand all attendant risks attached to investments in the Fund.

AHLI CAPITAL INVESTMENT CO. K.S.C.C. PO Box 1387, Safat 13014, Kuwait E: acic_info@abkuwait.com F: +965 2246 6187

